

UNIVERSITY OF CAMBRIDGE INTERNATIONAL EXAMINATIONS International General Certificate of Secondary Education

CENTRE NUMBER	CANDIDATE NUMBER	
	CANDIDATE	

## PHYSICS

Paper 2 Core

Candidates answer on the Question Paper. No Additional Materials are required.

## **READ THESE INSTRUCTIONS FIRST**

Write your Centre number, candidate number and name on all the work you hand in. Write in dark blue or black pen.

You may use a soft pencil for any diagrams, graphs or rough working. Do not use staples, paper clips, highlighters, glue or correction fluid. DO NOT WRITE IN ANY BARCODES.

Answer all questions.

You may lose marks if you do not show your working or if you do not use appropriate units.

Take the weight of 1 kg to be 10 N (i.e. acceleration of free fall =  $10 \text{ m/s}^2$ ).

At the end of the examination, fasten all your work securely together. The number of marks is given in brackets [ ] at the end of each question or part question.

For Examiner's Use		
1		
2		
3		
4		
5		
6		
7		
8		
9		
10		
11		
12		
Total		

**October/November 2007** 

1 hour 15 minutes

This document consists of 16 printed pages.



Use 1 Fig. 1.1 shows some liquid in a measuring cylinder. The metal can next to it has a crosssectional area which is four times that of the measuring cylinder. cm<sup>3</sup> 100 measuring 90 cylinder . 80 70 60 metal 50 can 40 liquid 30 20 10 Fig. 1.1 (a) State the volume of the liquid. volume = .....  $cm^{3}$  [1] (b) The liquid is poured into the metal can. On Fig. 1.1, draw the surface of the liquid in the can. [2] (c) Complete the following sentence. The pressure of the water at the bottom of the can is ..... than the pressure that the water had at the bottom of the measuring cylinder. [1]

© UCLES 2007

[Total: 4]

2

**3** Fig. 3.1 shows a simple mercury barometer, drawn 1/10 full size.

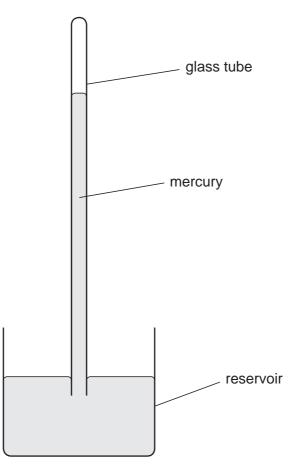


Fig. 3.1

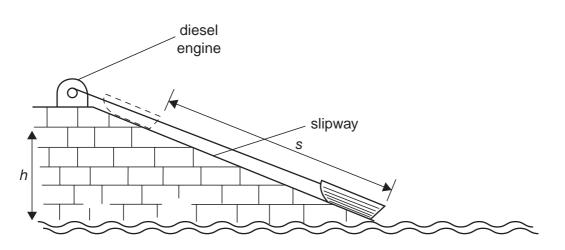
(a) On Fig. 3.1, use your rule to make an appropriate measurement, and then use it to calculate the atmospheric pressure.

(b) State what occupies the space in the tube above the mercury.
 [1]

[Total: 7]

For

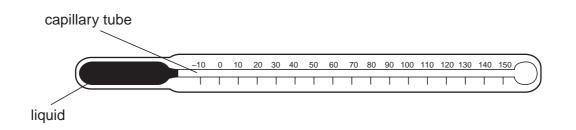
4 A diesel engine is used to drag a boat up a slipway (see Fig. 4.1).





The boat finishes in the position shown by the broken outline.

(a) On Fig. 4.1, carefully mark (i) the weight W of the boat, using an arrow labelled W, [1] (ii) the friction force F on the boat, using an arrow labelled F. [1] (b) State, in terms of W, F, h and s, how you could calculate the work done lifting the weight of the boat, (i) \_\_\_\_\_ (ii) the work done against the friction force, the total work done pulling the boat up the slipway. (iii) (c) What other measurement would you need to make if you wanted to calculate the useful power output of the diesel engine? [Total: 6] 5 Fig. 5.1 shows a liquid-in-glass thermometer.





(a) The thermometer is used for measuring temperatures in school laboratory experiments.

State the units in which the temperatures are measured. ......[1]

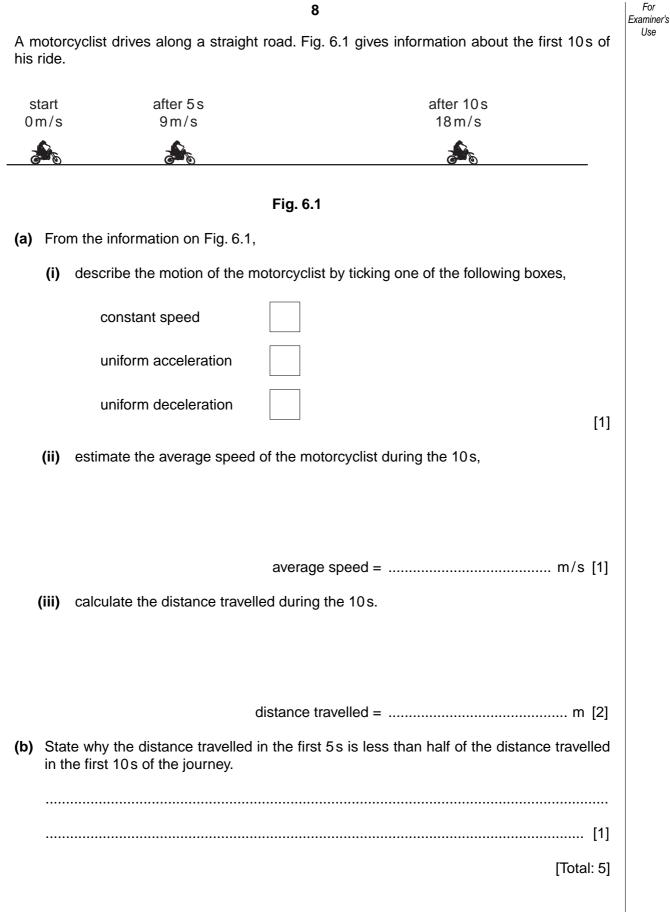
- (b) On Fig. 5.1, mark where the liquid thread will reach when the thermometer is placed in
  - (i) pure melting ice (label this point ICE), [1]
  - (ii) steam above boiling water (label this point STEAM). [1]
- (c) A liquid-in-glass thermometer makes use of the expansion of a liquid to measure temperature. Other thermometers make use of other properties that vary with temperature.

In the table below, write in two properties, other than expansion of a liquid, that can be used to measure temperature.

example	expansion	OF	a liquid
1.		OF	
2.		OF	

[2]

[Total: 5]



6

7 A girl drops a small stone from a bridge into a pond.




Fig. 7.1

(a) The stone hits the water surface at point X. Fig. 7.2, which is drawn full-size, shows the wavefront a fraction of a second after the stone hits the water.

9

- (i) The wave travels at 5 cm/s. Calculate how far the wave travels in 0.3 s.
  - distance travelled = ..... cm [1]
- (ii) On Fig. 7.2, draw the position of the wavefront 0.3s after that already shown. [2]



Fia.	7.2

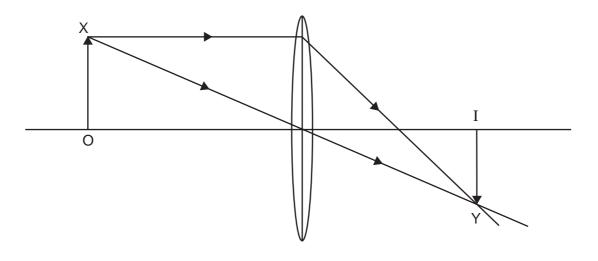
(b) A ringing bell also sends out waves in all directions.

State two ways in which these waves are different from the waves in part **(a)**, other than the fact that one is created in air and the other in water.

1. .....

8 An object OX is placed in front of a converging lens. The lens forms an image IY.

Fig. 8.1 shows two rays from the object to the image.





```
(a) On Fig. 8.1,
```

- (i) clearly mark and label the principal focus and the focal length of the lens, [3]
- (ii) draw a third ray from X to Y.

[1]

	11		For Examiner's Use			
(b)	<b>b)</b> The following list contains descriptions that can be applied to images.					
	Tick any which apply to the image shown in Fig.	. 8.1.				
	real					
	virtual					
	enlarged					
	diminished					
	inverted					
	upright					
	image distance less than object distance					
	image distance more than object distance	[4]				
(c)	State two things that happen to the image in Fi away from the lens.	ig. 8.1 when the object is moved further				
	1					
	2					
		[Total: 10]				

**9** A thermistor connected to a variable voltage supply is immersed in a beaker of water.

The beaker of water is heated slowly, using a Bunsen burner, as shown in Fig. 9.1.

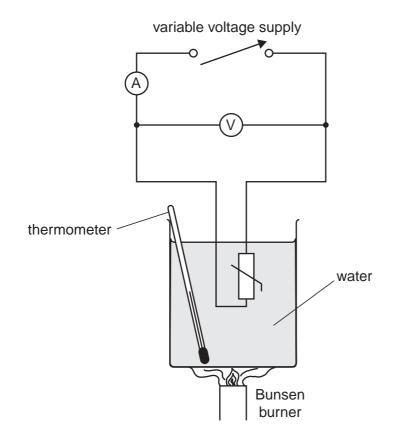


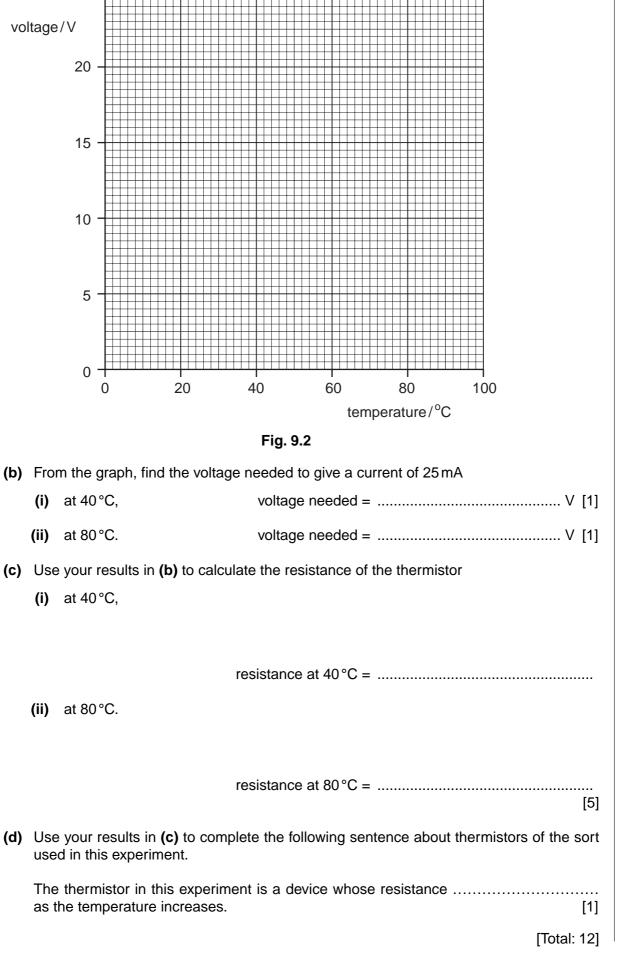
Fig. 9.1

At different temperatures, the voltage is adjusted until the current is 25 mA and the value of the voltage is noted.

The results are shown below.

temperature/°C	15	30	45	60	75	90
voltage/V	18.8	8.8	4.7	2.6	1.5	1.2

(a) On the axes of Fig. 9.2, shown on page 13, plot a graph of voltage against temperature. [4]

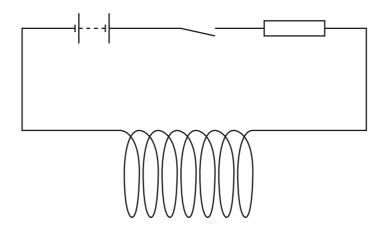


0625/02/O/N/07

25

For

Examiner's Use 10 A coil of insulated wire is connected in series with a battery, a resistor and a switch.



## Fig. 10.1

- (a) The switch is closed and the current in the coil creates a magnetic field.
  - (i) On Fig. 10.1, draw the shape of the magnetic field, both inside and outside the coil.

[4]

(ii) A glass bar, an iron bar and a perspex bar are placed in turn inside the coil.

Which one makes the field stronger? ..... [1]

(b) Two thin iron rods are placed inside the coil as shown in Fig. 10.2. The switch is then closed.

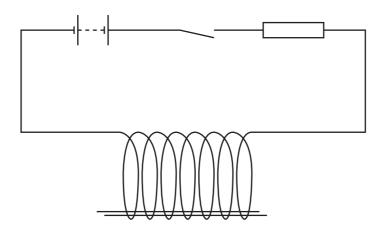


Fig. 10.2

The iron rods move apart. Suggest why this happens.

[3]

- For Examiner's Use
- **11** The activity of a sample of radioactive material is determined every 10 minutes for an hour. The results are shown in the table.

time/minutes	0	10	20	30	40	50	60
activity count / s	461	332	229	162	106	81	51

(a) From the figures in the table, estimate the half-life of the radioactive material.

half-life =	 minutes	[1]	
nun mo –	 minuted	ניו	

(b) A second experiment is carried out with another sample of the same material. At the start of the experiment, this sample has twice the number of atoms as the first sample.

Suggest what values might be obtained for

(i) the activity at the start of the second experiment,

..... count/s [1]

(ii) the half-life of the material in the second experiment.

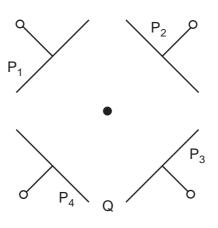
..... minutes [1]

(c) Name one type of particle that the material might be emitting in order to cause this activity.

[Total: 4]

12 A beam of cathode rays is travelling in a direction perpendicularly out of the page. The beam is surrounded by four metal plates  $P_1$ ,  $P_2$ ,  $P_3$  and  $P_4$  as shown in Fig. 12.1.

On Fig. 12.1, the beam is shown as the dot at the centre.





(a) Cathode rays are produced by thermionic emission. What is the name of the particles which make up cathode rays?
[1]
(b) A potential difference is applied between P<sub>1</sub> and P<sub>3</sub>, with P<sub>1</sub> positive with respect to P<sub>3</sub>. State what happens to the beam of cathode rays.
[2]
(c) The potential difference in (b) is removed. Suggest how the beam of cathode rays can now be deflected down the page towards Q.
[2]
(d) Cathode rays are invisible. State one way to detect them.
[1]

Permission to reproduce items where third-party owned material protected by copyright is included has been sought and cleared where possible. Every reasonable effort has been made by the publisher (UCLES) to trace copyright holders, but if any items requiring clearance have unwittingly been included, the publisher will be pleased to make amends at the earliest possible opportunity.

University of Cambridge International Examinations is part of the Cambridge Assessment Group. Cambridge Assessment is the brand name of University of Cambridge Local Examinations Syndicate (UCLES), which is itself a department of the University of Cambridge.